Dell Latitude 3440/3540 Setup And Features Information

About Warnings

MARNING: A WARNING indicates a potential for property damage, personal injury, or death.

Latitude 3440 — Front and Back View

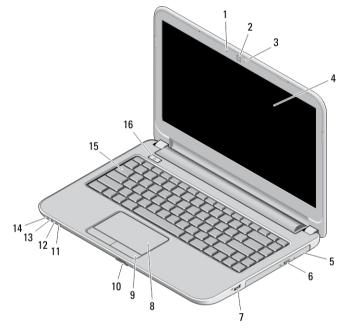


Figure 1. Front View

- 1. microphone
- 2. camera
- 3. camera status light
- 4. display
- 5. optical drive
- 6. optical-drive eject button
- 7. USB 2.0 connector
- 8. touchpad
- 9. touchpad buttons (2)

- 10. SD card reader
- 11. wireless status light
- 12. battery status light
- 13. hard-drive activity light
- 14. power status light
- 15. keyboard
- 16. power button





Regulatory Model: P37G, P28F Regulatory Type: P37G004, P28F004 2013 - 06

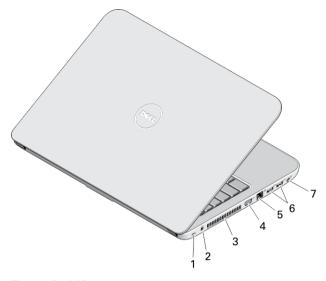


Figure 2. Back View

- 1. security cable slot
- 2. power connector
- 3. cooling vents
- 4. VGA connector

- 5. network connector
- 6. USB 3.0 connectors (2)
- 7. audio connector

Latitude 3540 — Front and Back View

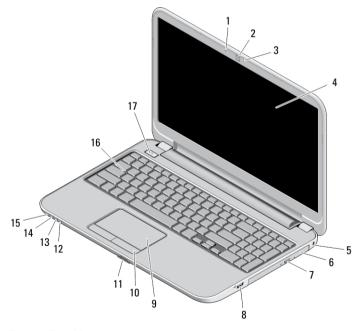


Figure 3. Front View

- 1. microphone
- 2. camera
- 3. camera status light
- 4. display
- 5. security cable slot
- 6. optical drive
- 7. optical-drive eject button
- 8. USB 2.0 connector
- 9. touchpad

- 10. touchpad buttons (2)
- 11. SD card reader
- 12. wireless status light
- 13. battery status light
- 14. hard-drive status light
- 15. power status light
- 16. keyboard
- 17. power button

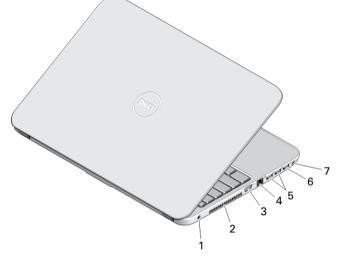


Figure 4. Back View

- 1. power connector
- 2. cooling vents
- 3. VGA connector
- 4. network connector

- 5. USB 3.0 connectors (2)
- 6. USB 2.0 connector
- 7. audio connector
- WARNING: Do not block, push objects into, or allow dust to accumulate in the air vents. Do not store your Dell computer in a low-airflow environment, such as a closed briefcase, while it is running. Restricting the airflow can damage the computer or cause a fire. The computer turns on the fan when the computer gets hot. Fan noise is normal and does not indicate a problem with the fan or the computer.

Quick Setup

- WARNING: Before you begin any of the procedures in this section, read the safety information that shipped with your computer. For additional best practices information, see www.dell.com/regulatory_compliance
- MARNING: The AC adapter works with electrical outlets worldwide. However, power connectors and power strips vary among countries. Using an incompatible cable or improperly connecting the cable to the power strip or electrical outlet may cause fire or equipment damage.

CAUTION: When you disconnect the AC adapter cable from the computer, grasp the connector, not the cable itself, and pull firmly but gently to avoid damaging the cable. When you wrap the AC adapter cable, ensure that you follow the angle of the connector on the AC adapter to avoid damaging the cable.



NOTE: Some devices may not be included if you did not order them.

1. Connect the AC adapter to the AC adapter connector on the computer and to the electrical outlet.

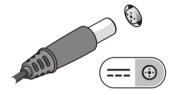


Figure 5. AC Adapter

2. Connect the network cable (optional).

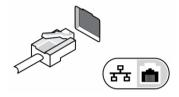


Figure 6. Network Connector

3. Connect USB devices, such as a mouse or keyboard (optional).

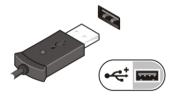


Figure 7. USB Connector

4. Open the computer display and press the power button to turn on the computer.







NOTE: It is recommended that you turn on and shut down your computer at least once before you install any cards or connect the computer to a docking device or other external device, such as a printer.

Specifications

NOTE: Offerings may vary by region. The following specifications are only those required by law to ship with your computer. For comprehensive specification of your computer go to **Specifications'** section in your **Owner's Manual** available on the support site at **dell.com/support**. For more information about the configuration of your computer, go to **Help and Support** in your Windows operating system and select the option to view information about your computer.

Power				
AC Adapter	65 W and 90 W			
Input voltage	100 VAC to 240 VAC			
Coin-cell battery	3 V CR2032 lithium ion			
Physical	3440		3540	
	Non-Touch	Touch	Non-Touch	Touch
Height:				
with 4-cell battery	25.00 mm (0.98 inch)	27.90 mm (1.10 inches)	25.30 mm (1.00 inch)	27.85 mm (1.10 inches)
with 6-cell battery	29.60 mm (1.17 inches)	32.90 mm (1.30 inches)	31.30 mm (1.23 inches)	33.85 mm (1.33 inches)
Width	346.00 mm (13.62 inches)		376.00 mm (14.80 inches)	
Depth	245.00 mm (9.65 inches)		259.00 mm (10.20 inches)	
Weight:				
with 4-cell battery	2.00 kg (4.41 lb)	2.20 kg (4.85 lb)	2.20 kg (4.85 lb)	2.50 kg (5.51 lb)
with 6-cell battery	2.15 kg (4.74 lb)	2.35 kg (5.18 lb)	2.35 kg (5.18 lb)	2.65 kg (5.84 lb)

Environmental

Operating Temperature

0 °C to 35 °C (32 °F to 95 °F)

Information para NOM (únicamente para México)

The following information is provided on the device described in this document in compliance with the requirements of the official Mexican standards (NOM).

Voltaje de alimentación	$100 \; \text{VAC} - 240 \; \text{VAC}$
Frecuencia	50 Hz – 60 Hz
Consumo eléctrico	1.5/1.6/1.7/2.5 A
Voltaje de salida	19,50 V de CC
Intensidad de salida	3.42 A/4.62 A

Finding More Information and Resources

See the safety and regulatory documents that shipped with your computer and the regulatory compliance website at **www.dell.com/regulatory_compliance** for more information on:

- Safety best practices
- Regulatory certification
- Ergonomics

See www.dell.com for additional information on:

- Warranty
- Terms and Conditions (U.S. only)
- End User License Agreement

Additional information on your product is available at www.dell.com/support/manuals

© 2013 Dell Inc.

Trademarks used in this text: Dell[™], the DELL logo, Dell Precision[™], Precision ON[™], ExpressCharge[™], Latitude[™], Latitude ON[™], OptiPlex[™], Vostro[™], and Wi-Fi Catcher[™] are trademarks of Dell Inc. Intel[®], Pentium[®], Xeon[®], Core[™], Atom[™], Centrino[®], and Celeron[®] are registered trademarks or trademarks of Intel Corporation in the U.S. and other countries. AMD[®] is a registered trademark and AMD Opteron[™], AMD Phenom[™], AMD Sempron[™], AMD Athlon[™], ATI Radeon[™], and ATI FirePro[™] are trademarks of Advanced Micro Devices, Inc. Microsoft[®], Windows[®], MS-DOS[®], Windows Vista[®], the Windows Vista start button, and Office Outlook[®] are either trademarks or registered trademarks of Microsoft Corporation in the United States and/or other countries. Blu-ray Disc[™] is a trademark owned by the Blu-ray Disc Association (BDA) and licensed for use on discs and players. The Bluetooth[®] word mark is a registered trademark of Wireless Ethernet Compatibility Alliance, Inc.